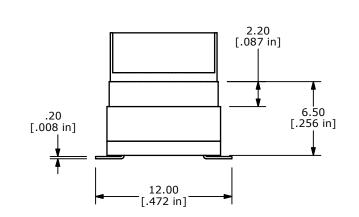


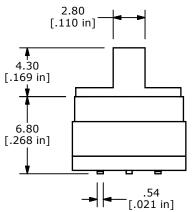


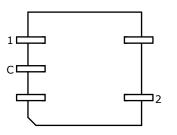


NOTES:

- 1. ALL DIMESNIONS IN MM [INCH]
- 2. GENERAL TOLERANCE: X.X=± 0.4 $X.XX = \pm 0.25$
- 3. TERMINAL NUMBERS FOR REFERENCE ONLY
- 4. OPERATING FORCE: 700gf-cm MAX.
- ▲ 5. CONTACT RATING: 150mA, 42V DC (SWITCHING) 200mA 42V DC (NON-SWITCHING)
 - 6. CONTACT RESISTANCE: 80mΩ MAX.
 - 7. INSULATION RESISTANCE: $100M\Omega$ MIN @ 250VDC
 - 8. DIELECTRIC STRENGTH: 250VAC 1 MIN.
 - 9. LIFE: 10,000 STEPS
- 10. OPERATING TEMPERATURE: -40°C TO 85°C
- ▲11. PACKAGING:50 PIECES PER TUBE
- 12. IP RATING: NONE
- 13.▲ DENOTES CRITICAL PARAMETER
- 14. 2002/95/EC (ROHS) COMPLIANT







IMPORTANT ASSEMBLY NOTE:

THE SEGMENT WHEEL ACTUATOR IS SHIPPED SEPARATELY FROM THE SWITCH AND MUST BE ASSEMBLED AFTER SOLDERING.

THE SEGMENT WHEEL ACTUATOR CANNOT WITHSTAND THE HIGH TEMPERATURES OF AUTOMATED SOLDERING.

Α	21092	RELEASE TO PRODUCTION	4/4/13	EBP
REV	PCR NO	DESCRIPTION	DATE	BY

THE INFORMATION CONTAINED IN THIS DOCUMENT IS PROPRIETARY TO E-SWITCH AND IS NOT TO BE COPIED OR TRANSFERRED

_	
4	E+SWITCH
₹	E SWIICH
•	

TITLE RDTKR04S2T

SCALE DATE DR 4/4/2013

DWG **EBP** U200025

REV Α